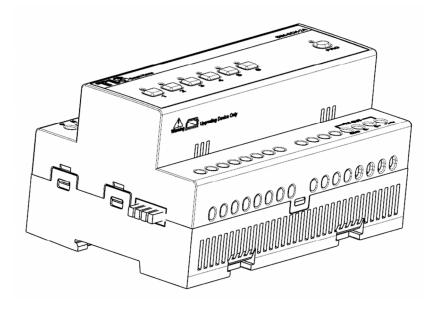


TIS Leading Edge Dimmer

6 Channels 2 Amps Model: DIM-6CH-2A Data Sheet Rev 1.2



Safety instructions

Electrical equipment may only be installed and fitted by electrically skilled persons. Failure to observe the instructions may cause damage to the device and other hazards. These instructions are an integral part of the product, and must remain with the end customer.

Basic information

This device is a product of the TIS system. It is a DIN-rail mountable device with 6 independent dimmer channels which can be controlled separately with TIS protocol messages, technical knowledge obtained in TIS training courses is a prerequisite to proper understanding how to install device. Basic Manual Programming can be done without the software. Advanced Programming knowledge about software obtained in the advanced training courses.

Intended use

Control lighting, e.g. light on/off, dimming, brightness values, scene, and sequence. It can be used for all dimmable lamps and transformers.

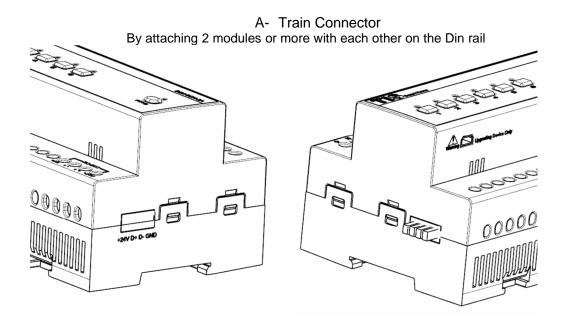
Product characteristics

Outputs	Number of channels Nominal voltage Nominal current per channel Maximum total channels load	6 80 – 230 V AC 50/60 Hz 2 A 10 A
TIS Bus	Number of devices on 1 line Bus voltage Current consumption Protection	Max. 64 12-32 V DC <35 mA / 24 V DC Reverse Polarity Protection
Protection	Over current Over heat Over load Heat sink	6* internal Fuse aR class 4A Internal temp sensor protection Dimmer coil max load up to 4A Aluminum alloy with straight fin
Reaction time		approx. 20ms
Mounting	Din Rail Wall mount	Standard 35 mm Din rail screw holder on the back of the module
Connection terminal	Load and Power Data / bus	Screw terminal 0,254mm2 Male female connectors Link + screw Terminal
Operating and display elements	Programming button/LED 1-6 buttons By TIS bus Programming Upgrading	For assignment of the physical address Manually ON/OFF and Programming TIS Protocol massages and commands Manual basic Prog, or by software. 1 X mini USB for up to date upgrading.
Functions	Lighting control ON/OFF Dimming Scenes Sequences	6 channel controlled separately 12 different scenarios 6 different sequences
Weight	Without packaging	0.6 KG
Dimensions	Width x length x height	91mm x 145mm x 75mm
Housing	Materials Casing color Button color	ABS anti fire Black Gray Silver
Temperature range	Operation Storage Transport	-1045°C -2050°C -2575°C
Air humidity		<85% non-condensing

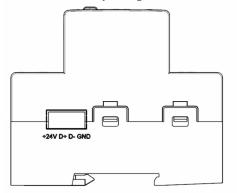
Wiring diagram

Data connection

TIS Bus connection can be done by 2 ways



B- Screw terminals connection By using the Cat5e cable to connect to TIS bus 4 terminals (24V,D+, D-, GND)



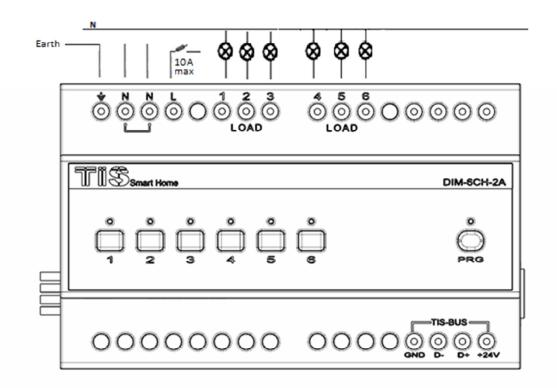
TIS Smart Home IM-6CH-2A

Recomanded UTP cat5e color connection

- 24V Orange

- D+ Blue D- White Blue GND White Orange

Electrical wire Connections:



Nutral /Phase connection (N/L):	4 mm electrical wire
Load connection (1,2,3,4) :	1.5 or 2.5 mm electrical wire.
Earth connection:	2.5 or 4 mm electrical wire.

Warranty

We provide a warranty as provided for by law. Hologram warranty seal and product serial number is provided by each device. Please send the description of the defect with Product S/N to our dealer network.

info@tissmarthome.com www.tissmarthome.com